Dichroic Downlights Range

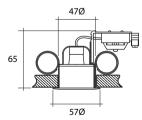
YACHT LIGHTING

All new designs for our dichroic downlights have improved features, thermal control and finishes. The big debate is whether to relamp from the front or back. Relamping from the front is always fiddly and there is generally a clip or small ring to loose or struggle with. We have decided to go for making the job easy – smooth coil type ceiling springs and a simple squeeze clip to retain the lamp. This means the fittings are smaller and better looking from the front and we can incorporate a black aluminium anti-glare baffle which also reduces heat on the bezel to protect delicate ceiling materials and lacquers.

1022

Fixed downlight for 35mm diameter MR11 lamps 10, 20 or 35W



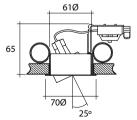


1025

500mm

Adjustable downlight for 35mm diameter MR11 lamps 10, 20 or 35W Tilt $25^{\circ}-$ Rotation 350°





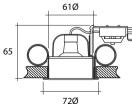
www.lightgraphix.co.uk **YACHT LIGHTING**


Options for 1022, 1025, 10	06 and 1009	Suffix
Bezel colour		Powdercoated white /
	black / polished brass	s / chrome / gold plated

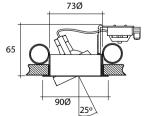
1006

Fixed downlight for 50mm diameter MR16 lamps 20, 35 or 50W









For transformers to power fittings with 12V dichroic lamps see pages 198-200 All dichroic lamps are to be ordered separately

1009

Adjustable downlight for 50mm diameter MR16 lamps 20, 35 or 50W Tilt 25° – Rotation 350°

